


# Truck-mounted concrete pump BSF 20-4.11 H

.15 i LS

Output up to 150 m<sup>3</sup>/h Delivery pressure up to 85 bar





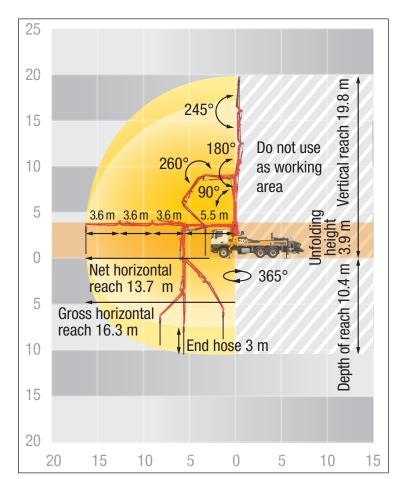
Note: Standard version. Dimensions and weights depend on truck, pump model and equipment. Dimensions in mm. Example based on Mercedes Benz Arocs 2636. For illustration only.

### Technical data

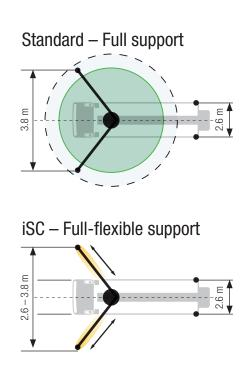
Boom M 20-4				
Sections			4	
Reach height		m	19.8	
Horizontal	gross	m	16.3	
reach	net	m	13.7	
Reach depth max.		m	10.4	
Unfolding height		m	3.9**	
End hose length		m	3	
Folding system			ZR	
Delivery line			DN 125	

Pump	BSF	.11 H	.15 i LS
Output	m³/h	110	150
Delivery pressure	bar	78	85
Strokes	1/min.	32	24
Delivery cylinder	Ø mm	230	250
Stroke	mm	1400	2100

Delivery line boom max. 85 bar. All data maximum theoretical. \*\* Unfolding height depending on the frame height of the vehicle



## BSF 20-4 Reach information diagram, support



Dimensions can differ depending on configuration. Support width based on center of support leg.

## Delivery scope standard equipment

#### Support

Full support system
Support plates (4x), in 2 magazines
Swivel support plates
Control systems
EOC 2.0 (Ergonic Output Control)
Ergonic 3
Ergonic Graphic Display 9,7" incl. Ergonic diagnosis interface
Radio remote control with display
Core pump / Hopper
Agitator rotation automatic, dep. on pump direction
Agitator safety switch off (RFID)
Hinged elbow with cleaning port

Rubber collar on concrete hopper Spectacle wear plate DURO 22

Steps left and right, zinc-plated

Wash-out port lid with locked slide pin

#### C

Cleaning

Compressed air connection, rear side
Container for sponge balls
Operating position at hopper to drain water pipe
Water tank filling, one-sided, left
Water outlet on hopper, for small quantities (1/2")
Water pump, 160 I/min 25 bar
Water tank 700 l

Cleaning hose 8 m+2 m incl. bracket and nozzle

### **Delivery line**

Deck delivery line in boom delivery line quality	
Delivery line PROLINE 2000 (2-layer)	
End hose 3 m DN125	
Safety	
Safety Connections for hydraulic emergency supply (b	oom)

- Guardrail right side
- Mushroom button for horn, yellow
- Towing eye

#### Lighting

	•
Control	box lighting, LED
Control	points lighting, LED
Hopper	lighting, LED
Light fo	r illumination pump and water box, LED

#### Miscellaneous

Centralized lubrication system, electrical, incl. A-Joint
Delivery line elbows 45° extended on both sides, reduced
Delivery note box, plastic
Operating instruction and spare parts manual (1x paper, 1x CD-ROM)
Paintwork Putzmeister standard
Side panel right/left foldable, 400 mm
Tool kit

See quotation for exact serial delivery scope. Comprehensive range of options available on request.

Putzmeister Concrete Pumps GmbH | P.O. Box 2152 | 72629 Aichtal | Tel. +49 7127 599-0 | Fax +49 7127 599-520 | pmw@putzmeister.com Right to make amendments reserved | © by Putzmeister | All rights reserved | Printed in Germany | 2311